## Introduction



•


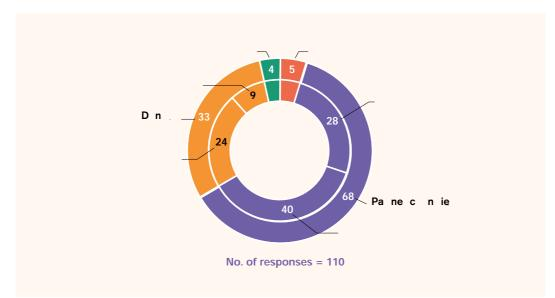
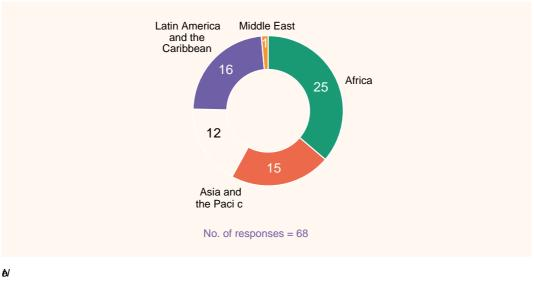


Figure 1 Responses to the questionnaire, by participant category (2024)



## Table 1 Summary of respondents to the questionnaire

Category	Participa	ints					
Partner countries							
Af ica (25)	<i>b</i> i	<b>658</b> 0	<b>5166</b>	Þ) Þ.	,		
	<b>b.te</b> ∕/ æÆn	<b>4085</b>	pana	ug/			
A ia and he Pacic (26)	BjBaBû BjR		Ka₽		ja∕l	þ.	
	84		æ	đ			
La in Ame ica and he Ca ibbean (16)							
Middle Ea (1)							
Donors							
Bila e al (24)							





6) 6

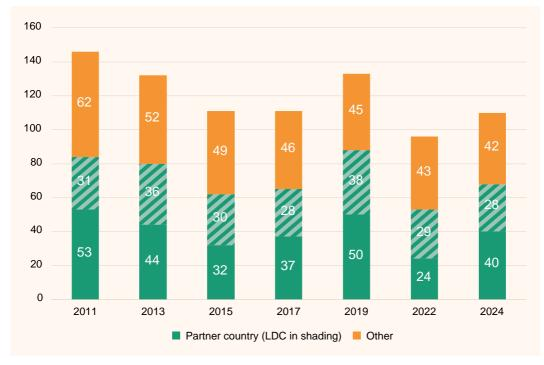


Figure 3 Responses to the questionnaire, by participant categories (2011-2024)

ð/



Skilled a i an ea e n´n la ha in Vie Nam.

## **Structure**

- •

- •

## ENDNOTES